Introduction to BGP

ISP Workshops



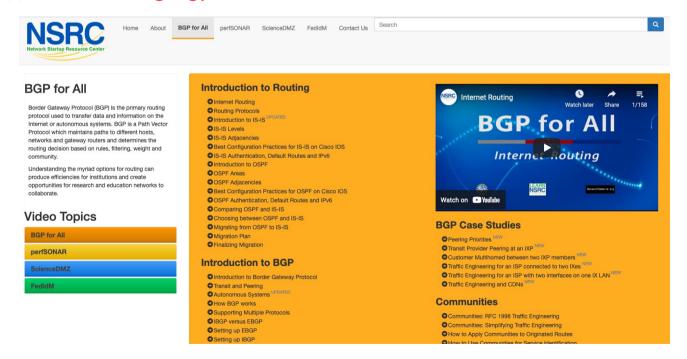
These materials are licensed under the Creative Commons Attribution-NonCommercial 4.0 International license (http://creativecommons.org/licenses/by-nc/4.0/)

Acknowledgements

- This material originated from the Cisco ISP/IXP Workshop Programme developed by Philip Smith & Barry Greene
- Use of these materials is encouraged as long as the source is fully acknowledged and this notice remains in place
- Bug fixes and improvements are welcomed
 - Please email workshop (at) bgp4all.com

BGP Videos

- NSRC has produced a library of BGP presentations (including this one), recorded on video, for the whole community to use
 - https://learn.nsrc.org/bgp



Border Gateway Protocol


- A Routing Protocol used to exchange routing information between different networks
 - Exterior gateway protocol
- Described in RFC4271
 - RFC4276 gives an implementation report on BGP
 - RFC4277 describes operational experiences using BGP
- The Autonomous System is the cornerstone of BGP
 - It is used to uniquely identify networks with a common routing policy

BGP

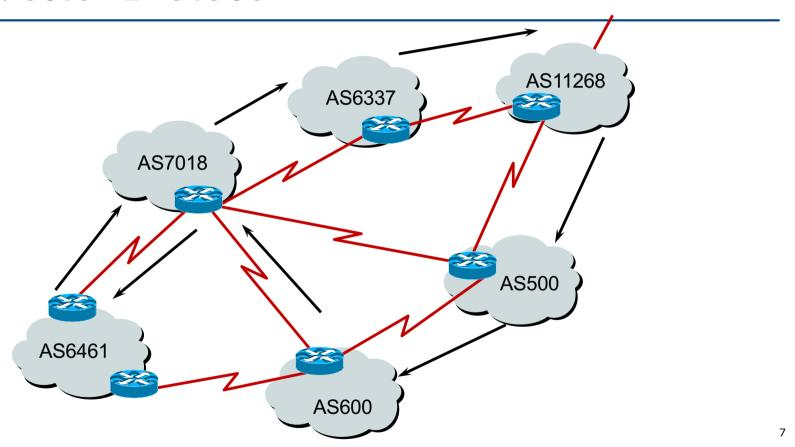
- □ Path Vector Protocol
- Incremental Updates
- Many options for policy enforcement
- □ Classless Inter Domain Routing (CIDR)
- Widely used for Internet backbone
- Autonomous systems

Path Vector Protocol

- BGP is classified as a *path vector* routing protocol (see RFC 1322)
 - A path vector protocol defines a route as a pairing between a destination and the attributes of the path to that destination.



Path Vector Protocol



Definitions

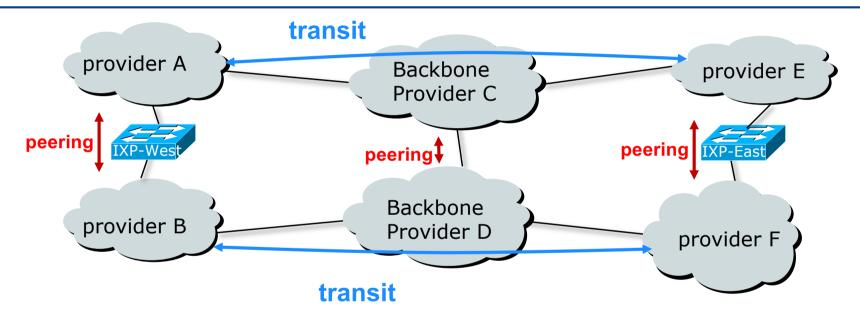
- □ Transit carrying traffic across a network
 - (Commercially: for a fee)
- Peering exchanging routing information and traffic
 - (Commercially: between similar sized networks, and for no fee)
- Default where to send traffic when there is no explicit match in the routing table

Default Free Zone

The default free zone is made up of Internet routers which have routing information about the whole Internet, and therefore do not need to use a default route

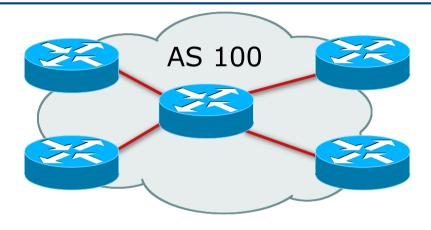
NB: is not related to where an ISP is in the hierarchy

Peering and Transit example



A and B peer for free, but need transit arrangements with C and D to get packets to/from E and F

Autonomous System (AS)



- Collection of networks with same routing policy
- Single routing protocol
- Usually under single ownership, trust and administrative control
- □ Identified by a unique 32-bit integer (ASN)

Autonomous System Number

Range:	
0-4294967295	(32-bit range – RFC6793)
	(0-65535 was original 16-bit range)
Usage:	
0 and 65535	(reserved)
1-64495	(public Internet)
64496-64511	(documentation – RFC5398)
64512-65534	(private use only)
23456	(represent 32-bit range in 16-bit world)
65536-65551	(documentation – RFC5398)
65552-4199999999	(public Internet)
4200000000-4294967295	(private use only)

- □ 32-bit range representation specified in RFC5396
 - Defines "asplain" (traditional format) as standard notation

Autonomous System Number

- ASNs are distributed by the Regional Internet Registries
 - They are also available from upstream ISPs who are members of one of the RIRs
- The entire 16-bit ASN pool has been assigned to the RIRs
 - Around 41200 16-bit ASNs are visible on the Internet
 - (this number is dropping slightly as 32-bit ASN numbers increase)
- Each RIR has also received a block of 32-bit ASNs
 - Out of 36000 assignments, around 30000 are visible on the Internet (May 2021)
- See www.iana.org/assignments/as-numbers

Configuring BGP in Cisco IOS

This command enables BGP in Cisco IOS:

```
router bgp 100
```

For ASNs > 65535, the AS number can be entered in either plain or dot notation:

router bgp 131076

Or

router bgp 2.4

- IOS will display ASNs in plain notation by default
 - Dot notation is optional:

router bgp 2.4 bgp asnotation dot

Configuring BGP in JunOS

This command sets the local autonomous system number

```
set routing-options autonomous-system 131076
```

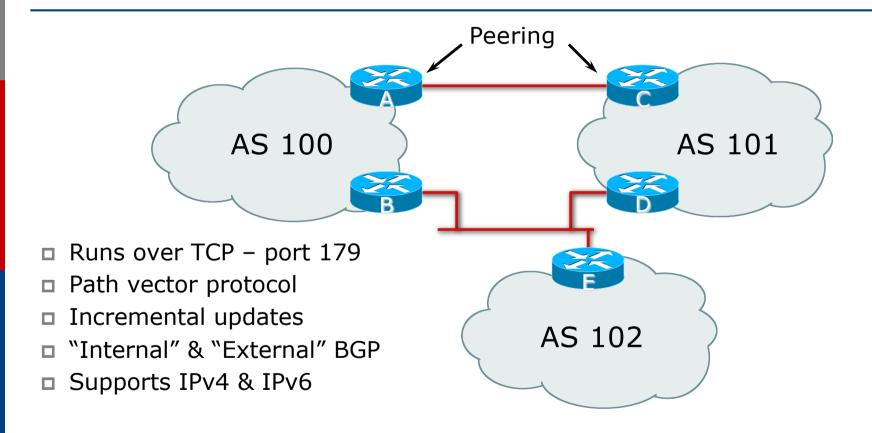
All BGP configuration is then carried out under:

```
edit protocols bgp
```

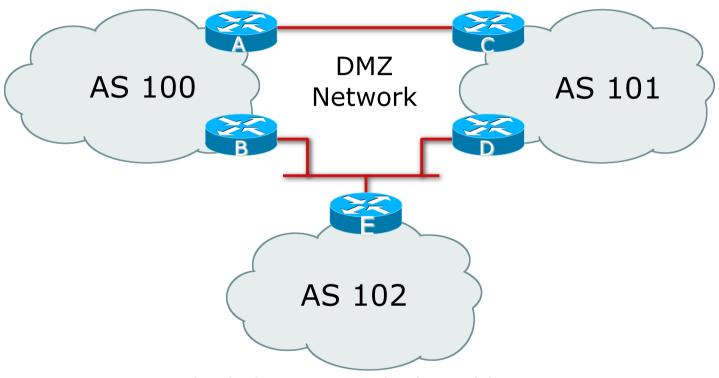
- JunOS will display ASNs in plain notation by default
 - Dot notation is optional:

set routing-options autonomous-system asdot-notation 2.4

BGP Basics



Demarcation Zone (DMZ)



DMZ is the link or network shared between ASes

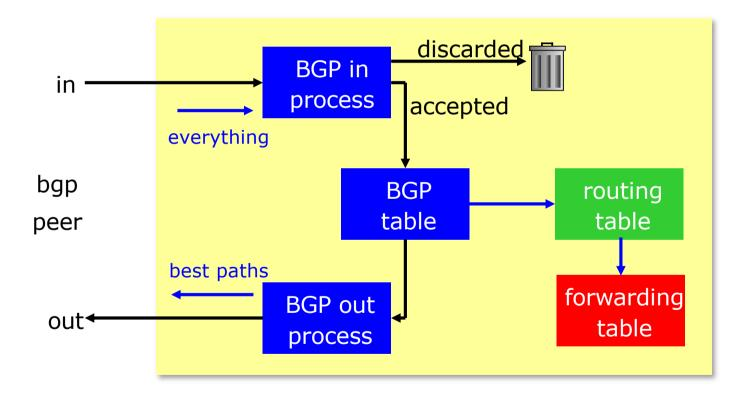
BGP General Operation

- Learns multiple paths via internal and external BGP speakers
- Picks the best path and installs it in the routing table (RIB)
- Best path is sent to external BGP neighbours
- Policies are applied by influencing the best path selection

Constructing the Forwarding Table

- □ BGP "in" process
 - Receives path information from peers
 - Results of BGP path selection placed in the BGP table
 - "best path" flagged
- BGP "out" process
 - Announces "best path" information to peers
- Best path stored in Routing Table (RIB) if:
 - Prefix and prefix length are unique (after best path selection)
 - and
 - Lowest "protocol distance"
- Best paths in the RIB are installed in forwarding table (FIB)

Constructing the Forwarding Table



Supporting Multiple Protocols

□ RFC4760

- Defines Multi-protocol Extensions for BGP4
- Enables BGP to carry routing information of protocols other than IPv4
 - e.g. MPLS, IPv6, Multicast etc
- Exchange of multiprotocol NLRI must be negotiated at session startup

□ RFC2545

- Use of BGP Multiprotocol Extensions for IPv6 Inter-Domain Routing
- Address family for IPv6

Supporting Multiple Protocols

- Independent operation
 - One RIB per protocol
 - □ IPv6 routes in BGP's IPv6 RIB
 - □ IPv4 routes in BGP's IPv4 RIB
 - Each protocol can have its own policies
- □ NEXTHOP
 - The IP address of the next router must belong to the same address family as that of the local router

Supporting Multiple Protocols

- Cisco IOS assumes that all BGP neighbours will exchange IPv4 unicast prefixes
 - Most other implementations do not
 - We need to remove this assumption in Cisco IOS

```
router bgp 100
no bgp default ipv4-unicast
```

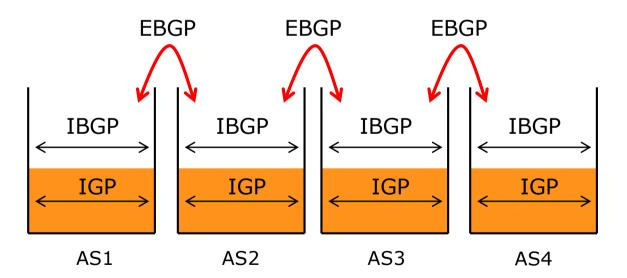
- For operational simplicity, the desire is for:
 - IPv4 neighbours to exchange IPv4 unicast prefixes
 - IPv6 neighbours to exchange IPv6 unicast prefixes
- Failure to do this results in:
 - IPv6 neighbours appearing to be set up to exchange IPv4 unicast prefixes
 - Cluttered configuration
 - Confusing troubleshooting and diagnosis

EBGP & IBGP

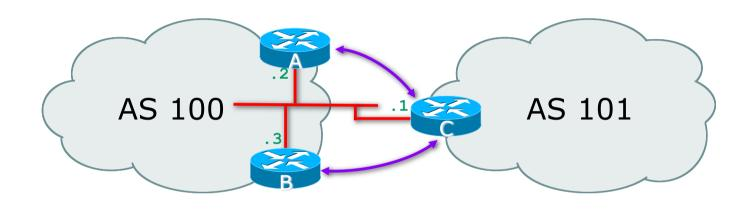
- □ BGP is used
 - Internally (IBGP)
 - Externally (EBGP)
- IBGP used to carry
 - Some/all Internet prefixes across ISP backbone
 - ISP's customer prefixes
- □ EBGP used to
 - Exchange prefixes with other ASes
 - Implement routing policy

BGP/IGP model used in ISP networks

Model representation

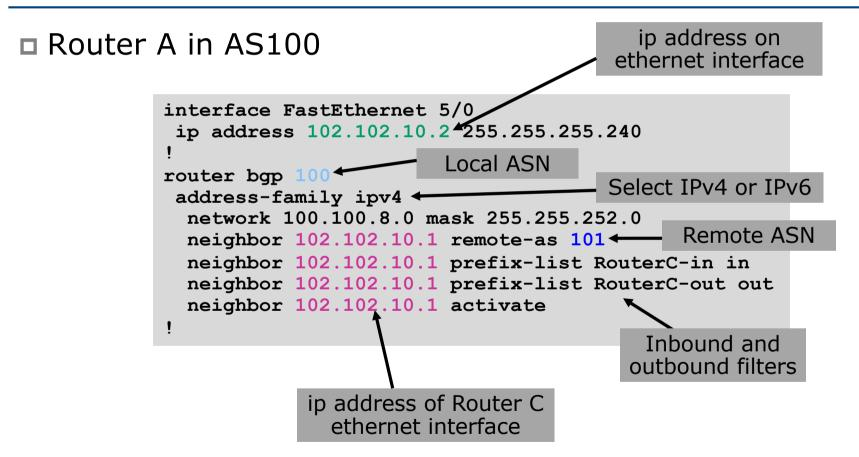


External BGP Peering (EBGP)

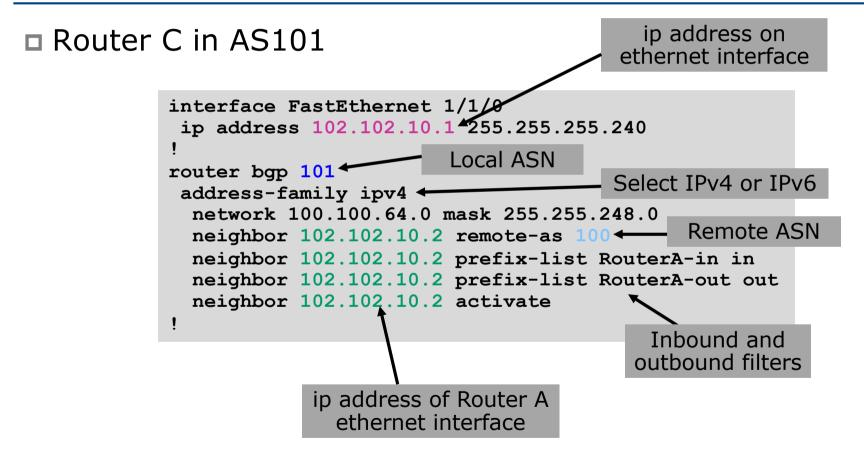


- Between BGP speakers in different AS
- Should be directly connected
- **Never** run an IGP between EBGP peers

Configuring External BGP



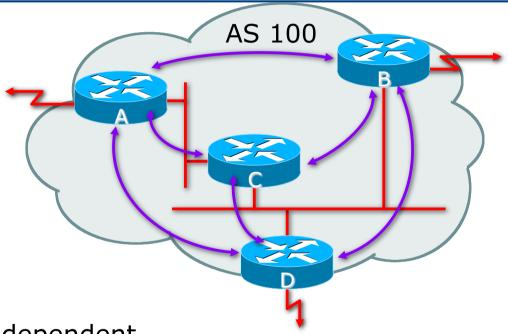
Configuring External BGP



Internal BGP (IBGP)

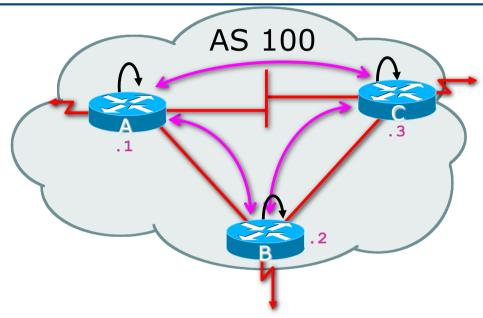
- BGP peer within the same AS
- Not required to be directly connected
 - IGP takes care of inter-BGP speaker connectivity
- IBGP speakers must be fully meshed:
 - They originate connected networks
 - They pass on prefixes learned from outside the ASN
 - They do not pass on prefixes learned from other IBGP speakers

Internal BGP Peering (IBGP)



- Topology independent
- Each IBGP speaker must peer with every other IBGP speaker in the AS as per ←→ 30

Peering between Loopback Interfaces



- Peer with loop-back interface
 - Loop-back interface does not go down ever!
- Do not want IBGP session to depend on state of a single interface or the physical topology

Configuring Internal BGP

ip address on □ Router A in AS100 loopback interface interface loopback 0 ip address 105.3.7.1 255.255.255.255 Local ASN router bgp 100 address-family ipv4 network 100.100.1.0 mask 255.255.255.0 Local ASN neighbor 105.3.7.2 remote-as 100 ← neighbor 105.3.7.2 update-source loopback0 neighbor 105.3.7.2 activate neighbor 105.3.7.3 remote-as 100 neighbor 105.3.7.3 update-source loopback0 neighbor 105.3.7 activate ip address of Router B loopback interface

Configuring Internal BGP

```
ip address on
□ Router B in AS100
                                               loopback interface
            interface loopback 0
             ip address 105.3.7.2 255.255.255.255
                                    Local ASN
            router bgp 100
             address-family ipv4
              network 100.100.1.0 mask 255.255.255.0
                                                       Local ASN
              neighbor 105.3.7.1 remote-as 100 ←
              neighbor 105.3.7.1 update-source loopback0
              neighbor 105.3.7.1 activate
              neighbor 105.3. 7.3 remote-as 100
              neighbor 105.3.7.3 update-source loopback0
              neighbor 105.3.7 activate
                        ip address of Router A
                          loopback interface
```

Inserting prefixes into BGP

- Two ways to insert prefixes into BGP
 - redistribute static
 - network command

Inserting prefixes into BGP – redistribute static

Configuration Example:

```
router bgp 100
address-family ipv4
redistribute static
ip route 102.10.32.0 255.255.254.0 serial0
```

- Static route must exist before redistribute command will work
- Forces origin to be "incomplete"
- Care required!

Inserting prefixes into BGP – redistribute static

- Care required with redistribute!
 - redistribute routing-protocol means everything in the named routing-protocol will be transferred into the current routing protocol
 - Will not scale if uncontrolled
 - Best avoided if at all possible
 - redistribute normally used with route-maps and under tight administrative control

Inserting prefixes into BGP – network command

Configuration Example

```
router bgp 100
address-family ipv4
network 102.10.32.0 mask 255.255.254.0
ip route 102.10.32.0 255.255.254.0 serial0
```

- A matching route must exist in the routing table before the network is announced
- Forces origin to be "IGP"

Configuring Aggregation

- Three ways to configure route aggregation
 - redistribute static
 - aggregate-address
 - network command

Configuring Aggregation – Redistributing Static

Configuration Example:

```
router bgp 100
address-family ipv4
redistribute static
ip route 102.10.0.0 255.255.0.0 null0
```

- Static route to "null0" is called a pull up route
 - Packets only sent here if there is no more specific match in the routing table
 - Care required see previously!

Configuring Aggregation – Network Command

Configuration Example

```
router bgp 100
address-family ipv4
network 102.10.0.0 mask 255.255.0.0
ip route 102.10.0.0 255.255.0.0 null0
```

- A matching route must exist in the routing table before the network is announced
- Easiest and best way of generating an aggregate

Configuring Aggregation – aggregate-address command

Configuration Example:

```
router bgp 100
address-family ipv4
network 102.10.32.0 mask 255.255.252.0
aggregate-address 102.10.0.0 255.255.0.0 [summary-only]
!
ip route 102.10.32.0 255.255.252.0 null 0
```

- Requires more specific prefix in BGP table before aggregate is announced
- summary-only keyword
 - Optional keyword which ensures that only the summary is announced (the more specific routes are suppressed)

Summary BGP neighbour status (Cisco IOS IPv4)

```
Router6>show ip bgp summary
BGP router identifier 10.0.15.246, local AS number 10
BGP table version is 16, main routing table version 16
7 network entries using 819 bytes of memory
14 path entries using 728 bytes of memory
2/1 BGP path/bestpath attribute entries using 248 bytes of memory
0 BGP route-map cache entries using 0 bytes of memory
O BGP filter-list cache entries using O bytes of memory
BGP using 1795 total bytes of memory
BGP activity 7/0 prefixes, 14/0 paths, scan interval 60 secs
                                             InQ OutQ Up/Down State/PfxRcd
Neighbor
              V AS MsgRcvd MsgSent TblVer
10.0.15.241
                                                    0 00:04:47
                                         16
10.0.15.242
              4 10
                                         16
                                                    0 00:01:43
                           9 8 16
10.0.15.243
              4 10
                                                    0 00:04:49
           BGP Version
                         Updates sent Updates waiting
                         and received
```

Summary BGP neighbour status (Cisco IOS IPv6)

```
Router1>sh bgp ipv6 unicast summary
BGP router identifier 10.10.15.224, local AS number 10
BGP table version is 28, main routing table version 28
18 network entries using 2880 bytes of memory
38 path entries using 3040 bytes of memory
9/6 BGP path/bestpath attribute entries using 1152 bytes of memory
4 BGP AS-PATH entries using 96 bytes of memory
0 BGP route-map cache entries using 0 bytes of memory
0 BGP filter-list cache entries using 0 bytes of memory
BGP using 7168 total bytes of memory
BGP activity 37/1 prefixes, 95/19 paths, scan interval 60 secs
Neighbor
                  AS MsqRcvd MsqSent
                                       TblVer InQ OutQ Up/Down State/PfxRcd
2001:DB8::2
                  10
                         185
                                 182
                                           28
                                                     0 02:36:11
                                                                     16
2001:DB8::3 4 10
                         180
                                 181
                                          28
                                                0 0 02:36:08
                                                                     11
2001:DB8:0:4::1 4 40
                         153
                                 152
                                          28 0 0 02:05:39
```





Neighbour Information

BGP Messages Activity

Summary BGP neighbour status (JunOS)

philip@R6> sl	_									
Groups: 1 Pe	ers: 1	4 Down peers	s: 0							
Table	Le Tot Paths Act Paths Suppressed					History Damp State Pending				
inet.0		20	20	0		0	(0	0	
inet6.0		20	20	0		0	(0	0	
Peer	AS	InPkt	OutPkt	OutQ	Flaps	Last	Up/Dwn	State	Active/Received/Active	ccepted/Damped
10.0.15.241	10	1067980	202487	0	0	9w1d	4:32:05	Establ	inet.0: 10/10/10)/0
10.0.15.242	10	204577	1001705	0	0	9w1d	4:32:09	Establ	inet.0: 3/3/3/0	
10.0.15.243	10	277630	1886656	0	0	9w1d	4:32:06	Establ	inet.0: 4/4/4/0	
2001:DB8::1	10	416832	202568	0	0	9w1d	4:30:46	Establ	inet6.0: 10/10/1	10/0
2001:DB8::2	10	204605	411166	0	0	9w1d	4:34:47	Establ	inet6.0: 3/3/3/0)
2001:DB8::3	10	277568	729073	0	0	9w1d	1:03:31	Establ	inet6.0: 2/2/2/0)
•••										
	1		1						*	
AS Number		Updates sent and received		U	Updates waiting			Address Family		

Summary BGP Table (Cisco IOS IPv4)

```
Router6>sh ip bqp
BGP table version is 18, local router ID is 10.0.15.246
Status codes: s suppressed, d damped, h history, * valid, > best, i - internal,
              r RIB-failure, S Stale, m multipath, b backup-path, f RT-Filter,
              x best-external, a additional-path, c RIB-compressed,
Origin codes: i - IGP, e - EGP, ? - incomplete
RPKI validation codes: V valid, I invalid, N Not found
                                          Metric LocPrf Weight Path
     Network
                      Next Hop
 *>i 10.0.0.0/26
                      10.0.15.241
                                               0
                                                    100
                                                             0 i
 *>i 10.0.0.64/26
                     10.0.15.242
                                                    100
                                                             0 i
*>i 10.0.0.128/26
                     10.0.15.243
                                                             0 i
                                                    100
 *>i 10.0.0.192/26
                     10.0.15.244
                                                    100
                                                             0 i
 *>i 10.0.1.0/26
                      10.0.15.245
                                                    100
                                                             0 i
 *> 10.0.1.64/26
                                                         32768 i
                      0.0.0.0
*>i 10.0.1.128/26
                      10.0.15.247
                                                    100
                                                             0 i
                     10.0.15.248
 *>i 10.0.1.192/26
                                                    100
                                                             0 i
*>i 10.0.2.0/26
                      10.0.15.249
                                                             0 i
                                                    100
                     10.0.15.250
*>i 10.0.2.64/26
                                                    100
                                                             0 i
*>i 10.0.2.128/26
                      10.0.15.251
                                                    100
                                                             0 i
*>i 10.0.2.192/26
                     10.0.15.252
                                                    100
                                                             0 i
*>i 10.0.3.0/26
                      10.0.15.253
                                                    100
                                                             0 i
 *>i 10.0.3.64/26
                                                    100
                      10.0.15.254
                                                             0 i
```

Summary BGP Table (Cisco IOS IPv6)

```
Router6>sh bgp ipv6 unicast
BGP table version is 18, local router ID is 10.0.15.246
Status codes: s suppressed, d damped, h history, * valid, > best, i - internal,
              r RIB-failure, S Stale, m multipath, b backup-path, f RT-Filter,
              x best-external, a additional-path, c RIB-compressed,
Origin codes: i - IGP, e - EGP, ? - incomplete
RPKI validation codes: V valid, I invalid, N Not found
                                          Metric LocPrf Weight Path
     Network
                      Next Hop
 *>i 2001:DB8:1::/48 2001:DB8::1
                                                0
                                                     100
                                                              0 i
 *>i 2001:DB8:2::/48
                      2001:DB8::2
                                                     100
                                                              0 i
 *>i 2001:DB8:3::/48  2001:DB8::3
                                                              0 i
                                                     100
 *>i 2001:DB8:4::/48  2001:DB8::4
                                                     100
                                                              0 i
 *>i 2001:DB8:5::/48  2001:DB8::5
                                                              0 i
                                                     100
 *> 2001:DB8:6::/48 ::
                                                          32768 i
 *>i 2001:DB8:7::/48 2001:DB8::7
                                                     100
                                                              0 i
 *>i 2001:DB8:8::/48 2001:DB8::8
                                                     100
                                                              0 i
*>i 2001:DB8:9::/48
                                                              0 i
                      2001:DB8::9
                                                     100
*>i 2001:DB8:A::/48  2001:DB8::A
                                                     100
                                                              0 i
*>i 2001:DB8:B::/48  2001:DB8::B
                                                     100
                                                              0 i
*>i 2001:DB8:C::/48  2001:DB8::C
                                                     100
                                                              0 i
 *>i 2001:DB8:D::/48  2001:DB8::D
                                                     100
                                                              0 i
 *>i 2001:DB8:E::/48  2001:DB8::E
                                                     100
                                                              0 i
```

Summary BGP Table (JunOS)

```
philip@R6> show route protocol bgp terse
inet.0: 14 destinations, 14 routes (14 active, 0 holddown, 0 hidden)
+ = Active Route, - = Last Active, * = Both
A V Destination
                       P Prf
                              Metric 1 Metric 2 Next hop
                                                                    AS path
 ? 10.0.0.0/26
                      B 100
 unverified
                                                   >10.0.15.241
  ? 10.0.0.64/26
                       B 100
  unverified
                                                   >10.0.15.241
 ? 10.1.0.0/24
                       B 100
                                                                    20 I
  unverified
                                                   >10.0.15.242
  ? 10.4.0.0/24
                                                                    20 I
                       B 100
  unverified
                                                   >10.0.15.241
inet6.0: 14 destinations, 14 routes (14 active, 0 holddown, 0 hidden)
+ = Active Route, - = Last Active, * = Both
A V Destination
                       P Prf
                               Metric 1 Metric 2 Next hop
                                                                    AS path
  ? 2001:DB8:1::/48
                       B 100
                                                   >fe80::82ac:acff:fed2:ea88
  unverified
  ? 2001:DB8:2::/48
                       B 100
  unverified
                                                   >fe80::82ac:acff:fed2:ea88
  ? 2001:DB9::/32
                       B 100
                                                                    20 I
  unverified
                                                   >fe80::224e:71ff:fe90:2500
  ? 2001:DB9::/32
                       B 100
                                                   >fe80::82ac:acff:fed2:ea88
 unverified
```

Summary

- BGP path vector protocol
- Multi-protocol (IPv4 & IPv6)
- □ IBGP versus EBGP
- Stable IBGP peer with loopbacks
- Announcing prefixes & aggregates

Introduction to BGP

ISP Workshops