BGP Scaling Techniques

ISP Workshops



These materials are licensed under the Creative Commons Attribution-NonCommercial 4.0 International license (http://creativecommons.org/licenses/by-nc/4.0/)

Last updated 11th May 2021

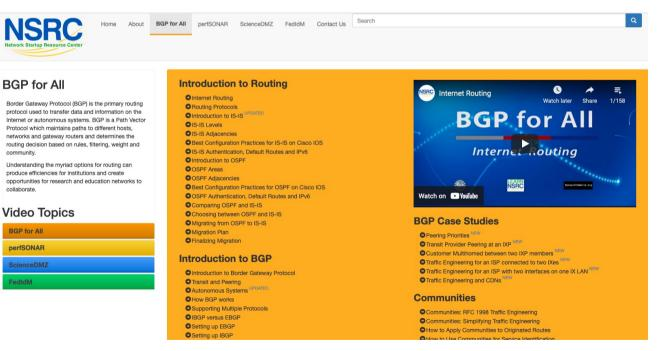
Acknowledgements

- This material originated from the Cisco ISP/IXP Workshop Programme developed by Philip Smith & Barry Greene
- Use of these materials is encouraged as long as the source is fully acknowledged and this notice remains in place
- Bug fixes and improvements are welcomed
 - Please email workshop (at) bgp4all.com

Philip Smith

BGP Videos

- NSRC has produced a library of BGP presentations (including this one), recorded on video, for the whole community to use
 - https://learn.nsrc.org/bgp



BGP Scaling Techniques

- Original BGP specification and implementation was fine for the Internet of the early 1990s
 - But didn't scale
- Issues as the Internet grew included:
 - Scaling the IBGP mesh beyond a few peers?
 - Implement new policy without causing flaps and route churning?

4

Keep the network stable, scalable, as well as simple?

BGP Scaling Techniques

BGP Configuration Scaling

Cisco's Peer-groups

Industry Best Practice Scaling Techniques

- Route Refresh
- Route Reflectors

Historical Scaling Techniques

- Soft Reconfiguration
- Confederations
- Route Flap Damping

BGP Configuration Scaling

Cisco's peer-groups & Juniper's BGP groups

Grouping similar BGP peers

- What are they for?
 - Lets operators group peers with the same outbound policy
 - Makes configuration easier
 - Makes configuration less prone to error
 - Makes configuration more readable
 - Members can have different inbound policy
 - Can be used for EBGP neighbours too!

Grouping similar BGP peers

- □ Cisco:
 - peer-groups
 - Originally designed to speed IBGP convergence now for scaling BGP configuration management

Internal code optimisation called update-groups

 Speeds IBGP convergence; update only calculated once for neighbours with the same outbound policy

Juniper:

BGP groups

Configuring a Peer Group in IOS

```
router bgp 100
address-family ipv4
neighbor IBGP peer-group
neighbor IBGP remote-as 100
neighbor IBGP update-source loopback 0
neighbor IBGP send-community
neighbor IBGP route-map outfilter out
neighbor 10.0.0.1 peer-group IBGP
neighbor 10.0.0.2 peer-group IBGP
neighbor 10.0.0.2 route-map infilter in
neighbor 10.0.0.3 peer-group IBGP
```

Note how 10.0.0.2 has an additional inbound filter over the peergroup

Configuring a Peer Group in IOS

```
router bgp 100
address-family ipv4
neighbor external-peer peer-group
neighbor external-peer send-community
neighbor external-peer route-map set-metric out
neighbor 160.89.1.2 remote-as 200
neighbor 160.89.1.2 peer-group external-peer
neighbor 160.89.1.4 remote-as 300
neighbor 160.89.1.4 peer-group external-peer
neighbor 160.89.1.6 remote-as 400
neighbor 160.89.1.6 peer-group external-peer
neighbor 160.89.1.6 peer-group external-peer
```

Can be used for EBGP as well

Peer Groups

- Peer-groups are considered obsolete by Cisco:
 - Replaced by update-groups (internal coding not configurable)
- But are still considered best practice by many network operators
- Cisco introduced peer-templates
 - A much enhanced version of peer-groups, allowing more complex constructs

Cisco's update-groups (1)

Update-groups is an internal IOS coding, taking over the performance gains introduce by peer-groups

```
Router1#sh ip bgp 10.0.0.0/26
BGP routing table entry for 10.0.0.0/26, version 2
Paths: (1 available, best #1, table default)
Advertised to update-groups:
    1
    Refresh Epoch 1
    Local
    0.0.0.0 from 0.0.0.0 (10.0.15.241)
        Origin IGP, metric 0, localpref 100, weight 32768, valid...
```

The "show" command indicates the prefix is handled by update-group #1

Cisco's update-groups (2)

The update group itself lists all the peers which get the same (identical) update:

Router1#sh ip bgp update-group 1 BGP version 4 update-group 1, internal, Address Family: IPv4 Unicast BGP Update version : 16/0, messages 0 Topology: global, highest version: 16, tail marker: 16 Format state: Current working (OK, last not in list) Refresh blocked (not in list, last not in list) Update messages formatted 11, replicated 13, current 0, refresh 0, limit 1000 Number of NLRIs in the update sent: max 2, min 0 Minimum time between advertisement runs is 0 seconds Has 13 members: 10.0.15.242 10.0.15.243 10.0.15.244 10.0.15.245 10.0.15.247 10.0.15.248 10.0.15.249 10.0.15.246 10.0.15.250 10.0.15.251 10.0.15.252 10.0.15.253 10.0.15.254

And this group has 13 members

Peer Groups

- Always configure peer-groups for IBGP
 - Even if there are only a few IBGP peers
 - Easier to scale network in the future
 - Makes configuration easier to read
- Consider using peer-groups for EBGP
 - Especially useful for multiple BGP customers using same AS (RFC2270)
 - Also useful at Exchange Points:
 - Where ISP policy is generally the same to each peer
 - For Route Server where all peers receive the same routing updates

Juniper BGP groups

JunOS has very similar configuration concept

Simply known as bgp groups, for example:

```
protocols {
    bgp {
        group ibgp {
             type internal;
            local-address 10.0.15.241;
            family inet {
                unicast;
            }
            export export-ibgp;
            peer-as 10;
            neighbor 10.0.15.242 {
                description "Router 2";
            }
            neighbor 10.0.15.243 {
                description "Router 3";
            }
    ...etc...
    3
}
```

Dynamic Reconfiguration

Non-destructive policy changes

Route Refresh

- BGP peer reset required after every policy change
 - Because the router does not store prefixes which are rejected by policy
- Hard BGP peer reset:
 - Tears down BGP peering & consumes CPU
 - Severely disrupts connectivity for all networks
- □ Soft BGP peer reset (or Route Refresh):
 - BGP peering remains active
 - Impacts only those prefixes affected by policy change

Route Refresh Capability

- Facilitates non-disruptive policy changes
- No configuration is needed
 - Automatically negotiated at peer establishment
- No additional memory is used
- Requires peering routers to support "route refresh capability" – RFC2918
- Tell peer to resend full BGP announcement clear ip bgp x.x.x.x [soft] in
- Resend full BGP announcement to peer

```
clear ip bgp x.x.x.x [soft] out
```

Dynamic Reconfiguration

Use Route Refresh capability

- Supported on virtually all routers
- Find out from "show ip bgp neighbor"
- Non-disruptive, "Good For the Internet"

Only hard-reset a BGP peering as a last resort

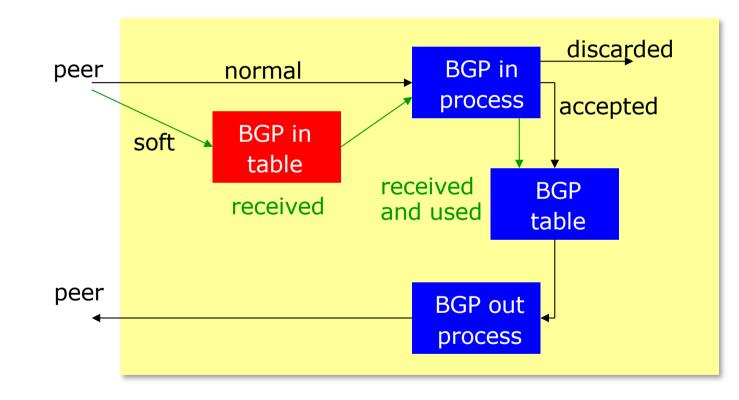
Consider the impact to be equivalent to a router reboot

Cisco's Soft Reconfiguration

Now deprecated — but:

- Router normally stores prefixes which have been received from peer after policy application
 - Enabling soft-reconfiguration means router also stores prefixes/attributes received prior to any policy application
 - Uses more memory to keep prefixes whose attributes have been changed or have not been accepted
- Only useful now when operator requires to know which prefixes have been sent to a router prior to the application of any inbound policy

Cisco's Soft Reconfiguration



Configuring Soft Reconfiguration

```
router bgp 100
address-family ipv4
neighbor 1.1.1.1 remote-as 101
neighbor 1.1.1.1 route-map infilter in
neighbor 1.1.1.1 soft-reconfiguration inbound
! Outbound does not need to be configured !
```

Then when we change the policy, we run this command:

```
clear ip bgp 1.1.1.1 soft [in | out]
```

- □ Note:
 - When "soft reconfiguration" is enabled, there is no access to the route refresh capability

```
clear ip bgp 1.1.1.1 [in | out]
```

will also do a soft refresh

Using Soft-Reconfiguration

- Soft-reconfiguration has been long superceded by the standards based Route Refresh
- However operators will still use soft-reconfiguration when trouble-shooting EBGP peer problems
 - Soft reconfiguration enabled on an EBGP session means that the operator can see which prefixes were sent by a neighbour before any policy is applied
 - This helps saves arguments between operators about whose BGP filters may have configuration errors!

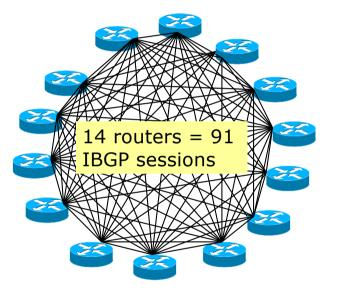
Route Reflectors

Scaling the IBGP mesh

Scaling the IBGP mesh

Avoid ½n(n-1) IBGP mesh

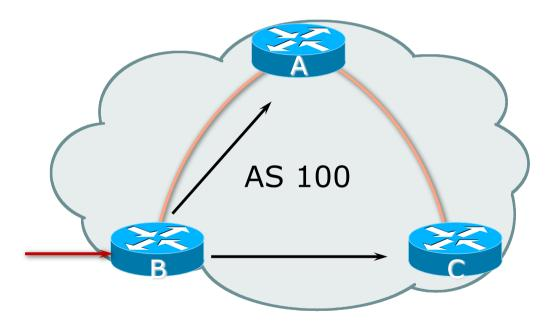
 $n=1000 \Rightarrow nearly$ half a million IBGP sessions!



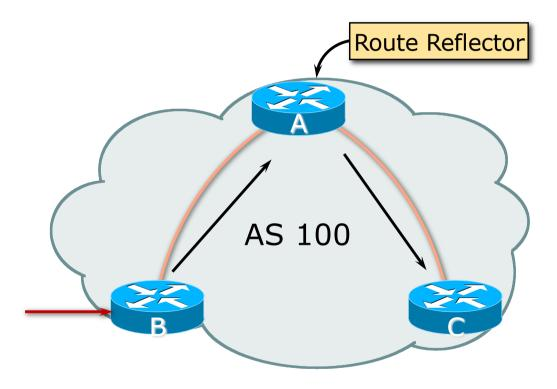
Two solutions

- Route reflector simpler to deploy and run
- Confederation more complex, has corner case advantages

Route Reflector: Principle

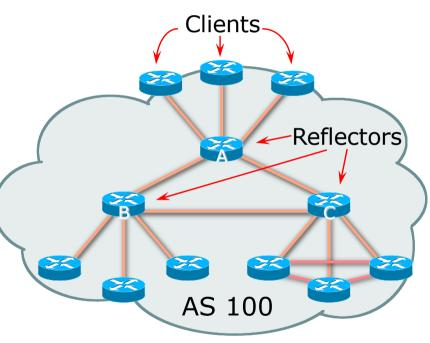


Route Reflector: Principle



Route Reflector: Rules

- Reflector receives path from clients and non-clients
- Selects best path
- If best path is from client, reflect to other clients and non-clients
- If best path is from non-client, reflect to clients only
- Non-meshed clients
- Described in RFC4456



Route Reflector: Topology

- Divide the backbone into multiple clusters
- Provision at least one Route Reflector (RR) and few clients per cluster
- Route reflectors are fully meshed
- Clients in a cluster could be fully meshed
- Single IGP still carries next-hop and any local routes

Route Reflector: Loop Avoidance

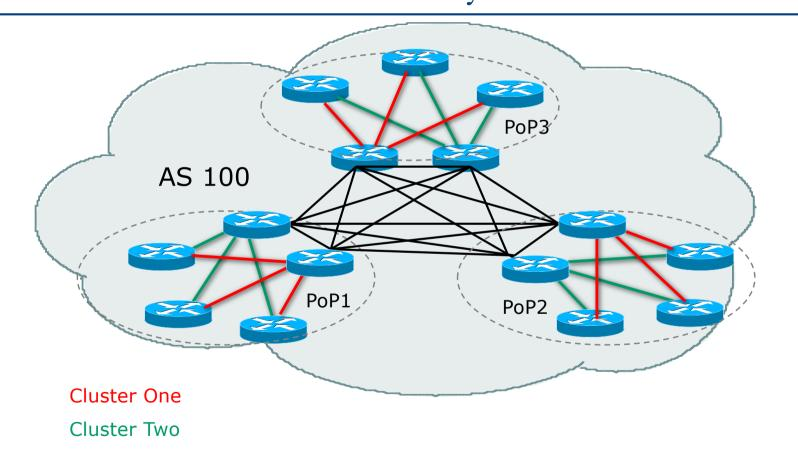
Originator_ID attribute

- Carries the RID of the originator of the route in the local AS (created by the RR)
- Cluster_list attribute
 - The local cluster-id is added when the update is sent by the RR
 - Cluster-id is router-id by default (usually the address of loopback interface)
 - Do NOT use bgp cluster-id x.x.x.x unless the two route reflectors are physically/directly connected

Route Reflector: Redundancy

- Multiple RRs can be configured in the same cluster not advised!
 - All RRs in the cluster must have the same cluster-id (otherwise it is a different cluster)
- A router may be a client of RRs in different clusters
 - Common today in ISP networks to overlay two clusters redundancy achieved that way
 - $\blacksquare \rightarrow$ Each client has two RRs = redundancy

Route Reflector: Redundancy



Route Reflector: Benefits

- Solves IBGP mesh problem
- Packet forwarding is not affected
- Normal BGP speakers co-exist
- Multiple reflectors for redundancy
- Easy migration
- Multiple levels of route reflectors

Route Reflector: Deployment

■ Where to place the route reflectors?

- Always follow the physical topology!
- This will guarantee that the packet forwarding won't be affected
- **Typical Service Provider network:**
 - PoP has two core routers
 - Core routers are RR for the PoP
 - Two overlaid clusters

Route Reflector: Migration

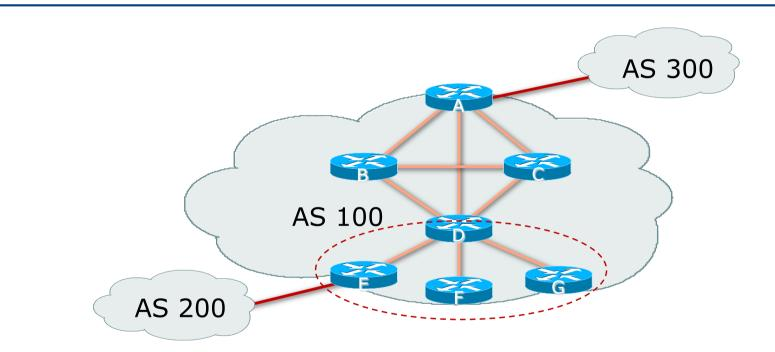
Typical ISP network:

- Core routers have fully meshed IBGP
- Create further hierarchy if core mesh too big
 Split backbone into regions

35

- Configure one cluster pair at a time
 - Eliminate redundant IBGP sessions
 - Place maximum one RR per cluster
 - Easy migration, multiple levels

Route Reflector: Migration



Migrate small parts of the network, one part at a time.

Route Reflector: Cisco IOS Configuration

Router D configuration:

```
router bgp 100
address-family ipv4
...
neighbor 1.2.3.4 remote-as 100
neighbor 1.2.3.4 route-reflector-client
neighbor 1.2.3.5 remote-as 100
neighbor 1.2.3.5 route-reflector-client
neighbor 1.2.3.6 remote-as 100
neighbor 1.2.3.6 route-reflector-client
```

BGP Scaling Techniques

- These two techniques must designed in from the beginning for all network operator infrastructure
 - Route Refresh
 - Route Reflectors

BGP Confederations

Confederations

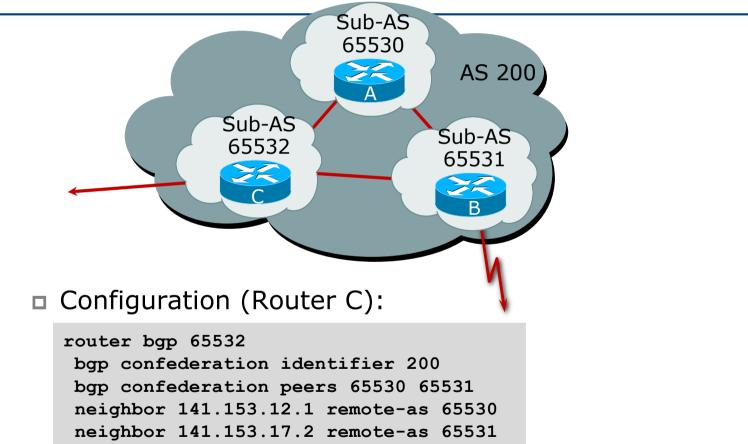
Divide the AS into sub-AS

- EBGP between sub-AS, but some IBGP information is kept
 Preserve NEXT_HOP across the sub-AS (IGP carries this information)
 Preserve LOCAL_PREF and MED
- Usually a single IGP
- Described in RFC5065

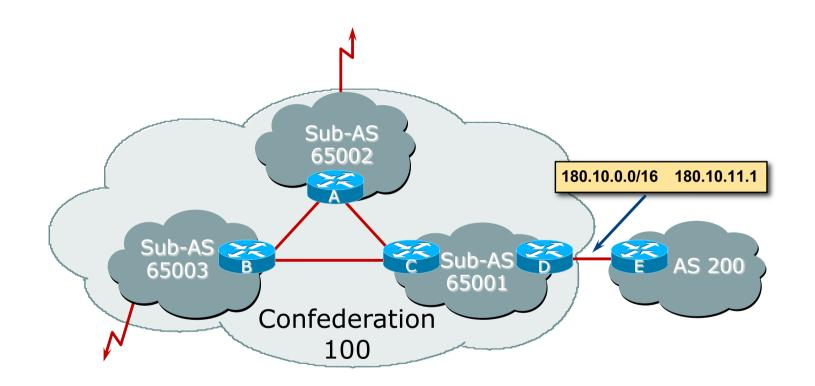
Confederations

- Visible to outside world as single AS "Confederation Identifier"
 - Each sub-AS uses a number from the private space (64512-65534)
- IBGP speakers in sub-AS are fully meshed
 - The total number of neighbors is reduced by limiting the full mesh requirement to only the peers in the sub-AS
 - Can also use Route-Reflector within sub-AS

Confederations



Confederations: Next Hop



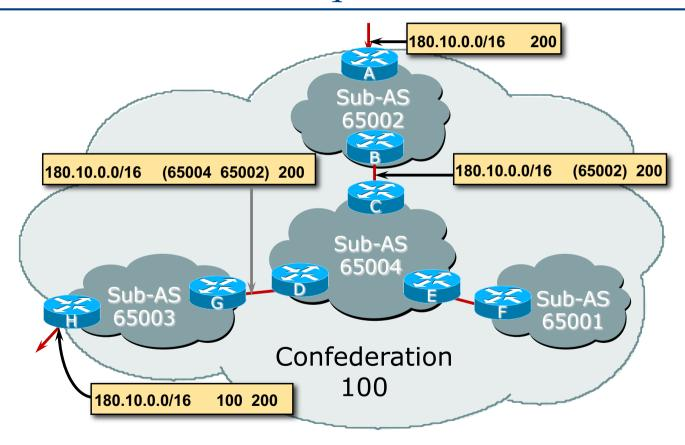
Confederations: Principle

- Local preference and MED influence path selection
- Preserve local preference and MED across sub-AS boundary
- Sub-AS EBGP path administrative distance

Confederations: Loop Avoidance

- Sub-AS traversed are carried as part of AS-path
- AS-sequence and AS path length
- Confederation boundary
- AS-sequence should be skipped during MED comparison

Confederations: AS-Sequence



Route Propagation Decisions

□ Same as with "normal" BGP:

- From peer in same sub-AS \rightarrow only to external peers
- From external peers \rightarrow to all neighbors
- "External peers" refers to
 - Peers outside the confederation
 - Peers in a different sub-AS
 - Preserve LOCAL_PREF, MED and NEXT_HOP

Confederations (cont.)

Example (cont.):

BGP table version is 78, local router ID is 141.153.17.1 Status codes: s suppressed, d damped, h history, * valid, > best, i - internal Origin codes: i - IGP, e - EGP, ? - incomplete

Network	Next Hop	Metric	LocPrf	Weight	Path	
*> 10.0.0.0	141.153.14.3	0	100	0	(65531)	1 i
*> 141.153.0.0	141.153.30.2	0	100	0	(65530)	i
*> 144.10.0.0	141.153.12.1	0	100	0	(65530)	i
*> 199.10.10.0	141.153.29.2	0	100	0	(65530)	1 i

More points about confederations

- □ Can ease "absorbing" other ISPs into your ISP
 - e.g., if one ISP buys another
 - (can use local-as feature to do a similar thing)
- You can use route-reflectors with confederation sub-AS to reduce the sub-AS IBGP mesh

Confederations: Benefits

- Solves IBGP mesh problem
- Packet forwarding not affected
- Can be used with route reflectors
- Policies could be applied to route traffic between sub-AS's

Confederations: Caveats

- Minimal number of sub-AS
- Sub-AS hierarchy
- Minimal inter-connectivity between sub-AS's
- Path diversity
- Difficult migration
 - BGP reconfigured into sub-AS
 - Must be applied across the network

RRs or Confederations ?

		Multi-Level Hierarchy	Policy Control	Scalability	Migration Complexity
Confederations	Anywhere in the network	Yes	Yes	Medium	Medium to High
Route Reflectors	Anywhere in the network	Yes	Yes	Very High	Very Low

New network operators deploy Route Reflectors from Day One

Route Flap Damping

Network Stability for the 1990s

Network Instability for the 21st Century!

Route Flap Damping

- For many years, Route Flap Damping was a strongly recommended practice
- Now it is strongly discouraged as it causes far greater network instability than it cures
- **But first, the theory**...

Route Flap Damping

- Route flap
 - Going up and down of path or change in attribute
 - BGP WITHDRAW followed by UPDATE = 1 flap
 - EBGP neighbour going down/up is NOT a flap
 - Ripples through the entire Internet
 - Wastes CPU

Damping aims to reduce scope of route flap propagation

Route Flap Damping (continued)

- Requirements
 - Fast convergence for normal route changes
 - History predicts future behaviour
 - Suppress oscillating routes
 - Advertise stable routes

Implementation described in RFC 2439

Add penalty (1000) for each flap

Change in attribute gets penalty of 500

Exponentially decay penalty

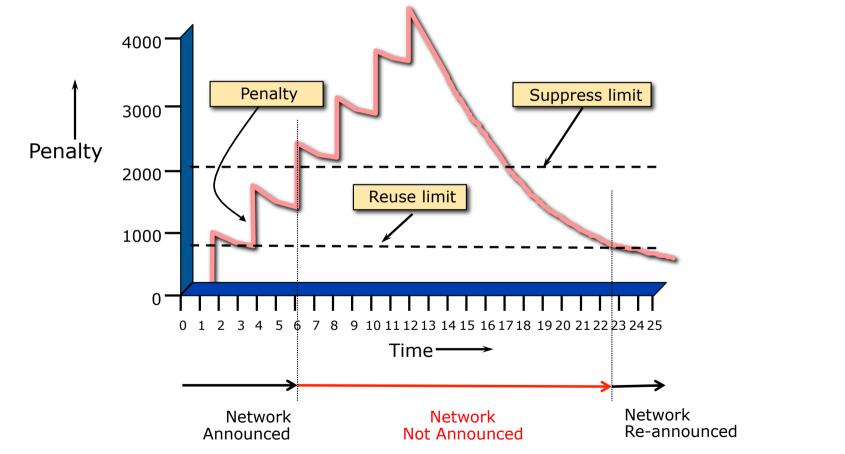
Half life determines decay rate

Penalty above suppress-limit

Do not advertise route to BGP peers

Penalty decayed below reuse-limit

Re-advertise route to BGP peers
Penalty reset to zero when it is half of reuse-limit



- Only applied to inbound announcements from EBGP peers
- Alternate paths still usable
- Controlled by:
 - Half-life (default 15 minutes)
 - reuse-limit (default 750)
 - suppress-limit (default 2000)
 - maximum suppress time (default 60 minutes)

Configuration

Fixed damping

router bgp 100
bgp dampening [<half-life> <reuse-value> <suppress-penalty> <max suppress time>]

Selective and variable damping

```
bgp dampening [route-map <name>]
route-map <name> permit 10
match ip address prefix-list FLAP-LIST
set dampening [<half-life> <reuse-value> <suppress-penalty> <max suppress time>]
ip prefix-list FLAP-LIST permit 192.0.2.0/24 le 32
```

- Care required when setting parameters
- Penalty must be less than reuse-limit at the maximum suppress time
- Maximum suppress time and half life must allow penalty to be larger than suppress limit

Configuration

Examples – ×

- bgp dampening 15 500 2500 30
 - reuse-limit of 500 means maximum possible penalty is 2000 no prefixes suppressed as penalty cannot exceed suppress-limit

Examples –

- bgp dampening 15 750 3000 45
 - reuse-limit of 750 means maximum possible penalty is 6000 suppress limit is easily reached

Maths!

Maximum value of penalty is

max-penalty = reuse-limit x 2
$$\left(\frac{\max-suppress-time}{half-life}\right)$$

Always make sure that suppress-limit is LESS than maxpenalty otherwise there will be no route damping

Route Flap Damping History

- First implementations on the Internet by 1995
- Vendor defaults too severe
 - RIPE Routing Working Group recommendations in ripe-178, ripe-210, and ripe-229
 - http://www.ripe.net/ripe/docs
 - But many ISPs simply switched on the vendors' default values without thinking

Serious Problems:

- Route Flap Damping Exacerbates Internet Routing Convergence
 - Zhuoqing Morley Mao, Ramesh Govindan, George Varghese & Randy H. Katz, August 2002
- "What is the sound of one route flapping?"
 - Tim Griffin, June 2002
- Various work on routing convergence by Craig Labovitz and Abha Ahuja a few years ago
- "Happy Packets"
 - Closely related work by Randy Bush et al

Problem 1:

One path flaps:

- BGP speakers pick next best path, announce to all peers, flap counter incremented
- Those peers see change in best path, flap counter incremented
- After a few hops, peers see multiple changes simply caused by a single flap \rightarrow prefix is suppressed

Problem 2:

- Different BGP implementations have different transit time for prefixes
 - Some hold onto prefix for some time before advertising
 - Others advertise immediately
- Race to the finish line causes appearance of flapping, caused by a simple announcement or path change → prefix is suppressed

Solution:

- Misconfigured Route Flap Damping will seriously impact access to:
 - Your network *and*
 - The Internet
- More background contained in RIPE Routing Working Group document:
 - www.ripe.net/ripe/docs/ripe-378
- Recommendations now in:
 - www.rfc-editor.org/rfc/rfc7196.txt and www.ripe.net/ripe/docs/ripe-580

BGP Scaling Techniques

ISP Workshops